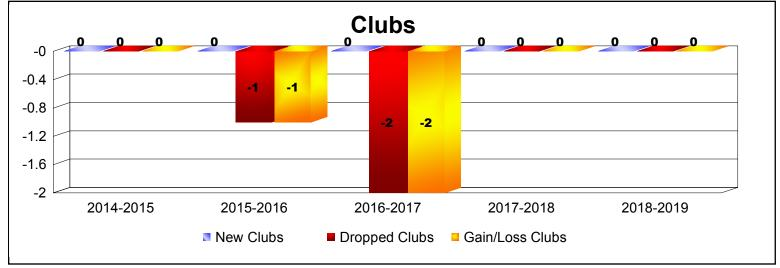
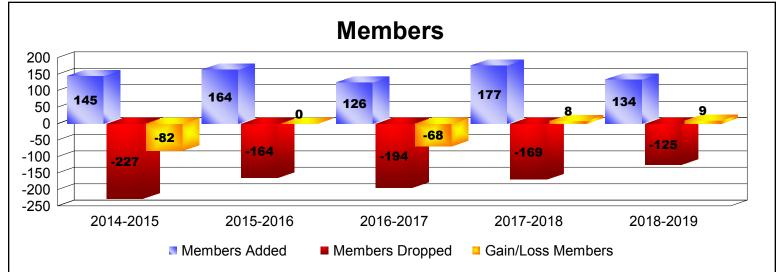
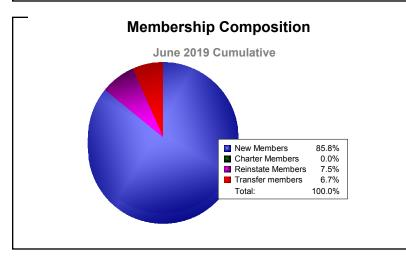
District 25 A

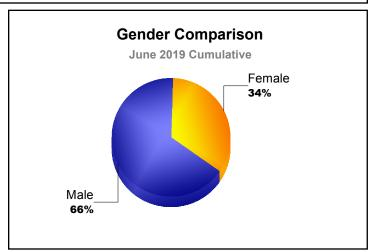
As of June 2019 Cumulative

Year	New Clubs	Dropped Clubs	Gain/ Loss Clubs	New Members	Charter Members	Reinstate Members	Transfer Members	Total Member Added	Total Members Dropped	Gain/ Loss Members
2014-2015	0	0	0	117	0	23	5	145	-227	-82
2015-2016	0	-1	-1	131	1	27	5	164	-164	0
2016-2017	0	-2	-2	115	0	9	2	126	-194	-68
2017-2018	0	0	0	152	2	13	10	177	-169	8
2018-2019	0	0	0	115	0	10	9	134	-125	9
Average	0	-1	-1	126	1	16	6	149	-176	-27









MBR0065 Page 1 of 1 10/3/2019 3:07:09PM